Primary Care Physician Rate — Ratio of population to primary care physicians

Top Performer	1,030:1
Columbia County	2,206:1
Wisconsin	1,267:1

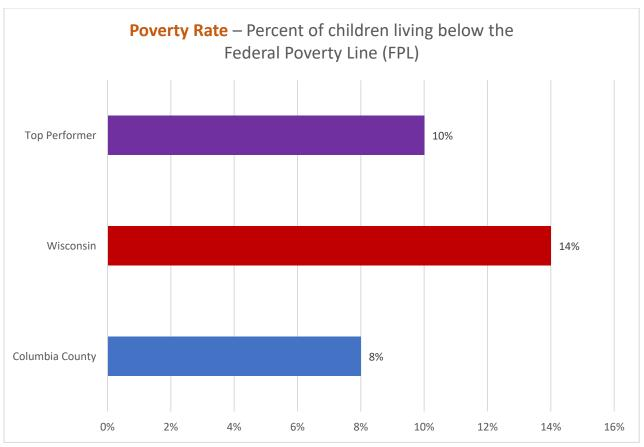
Mental Health Provider Rate — Ratio of population to mental health providers

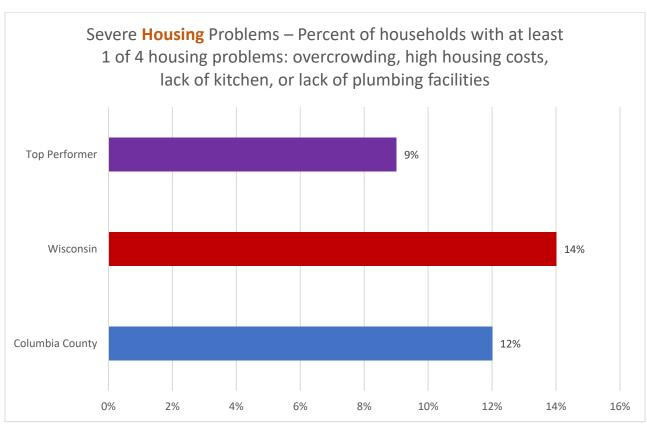
Top Performer	270:1
Columbia County	859:1
Wisconsin	471:1

Dentist Rate — Ratio of population to dentists

Top Performer	1,210:1
Columbia County	2,740:1
Wisconsin	1,470:1

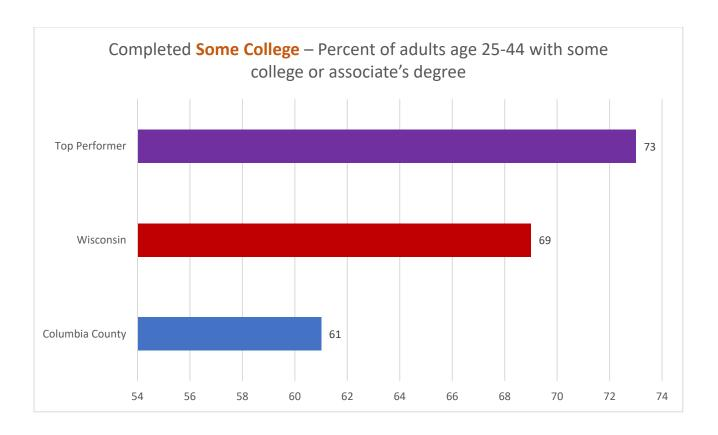
Source: 2021 County Health Rankings

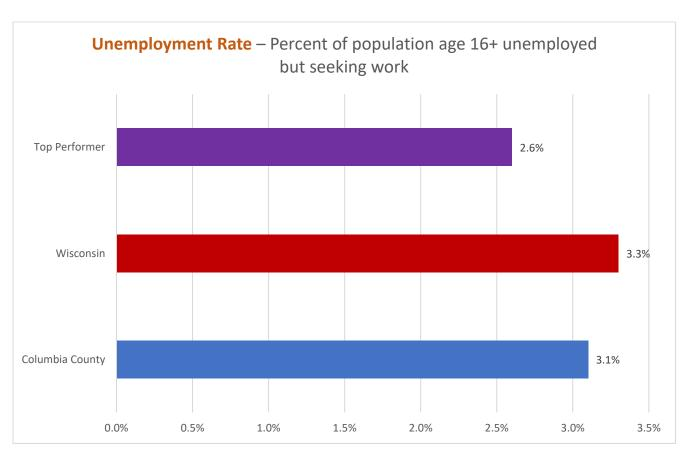


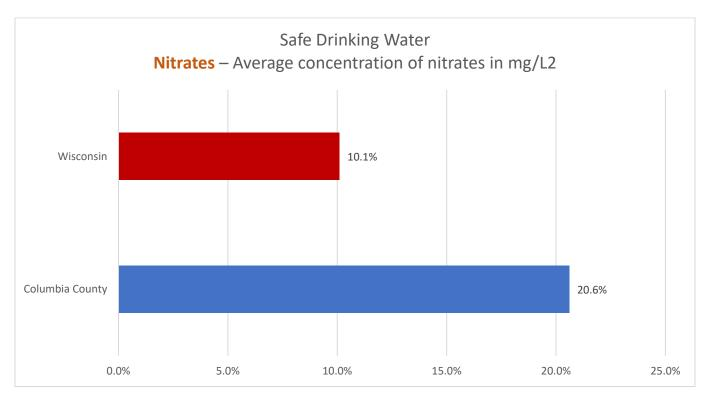


	County	Wisconsin	Top Performer
Poverty Rate	8%	14%	10%
Free and Reduced Lunch	33%	39%	
Severe Housing Problems	12%	14%	9%
Food Insecurity	7 %	9%	
Unemployment Rate	3.1%	3.3%	2.6%
Aging Housing Units	33.5%	34.6%	

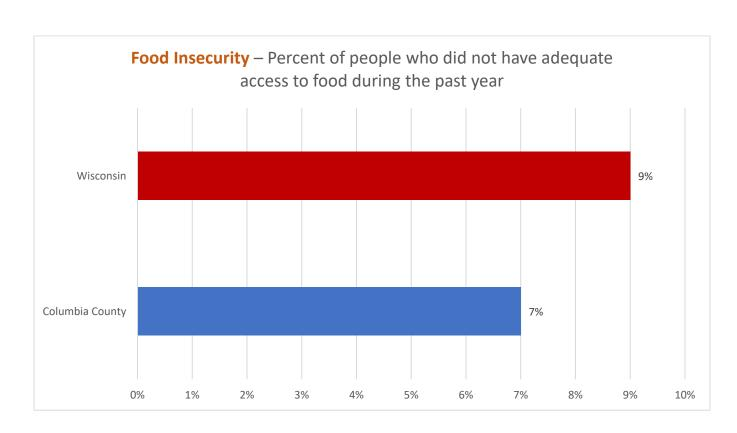
	County 2017	County 2022	WI
Social Associations	13.8	13.1	11.5
Older Adults	28	12.3%	12.3%
Living Alone			



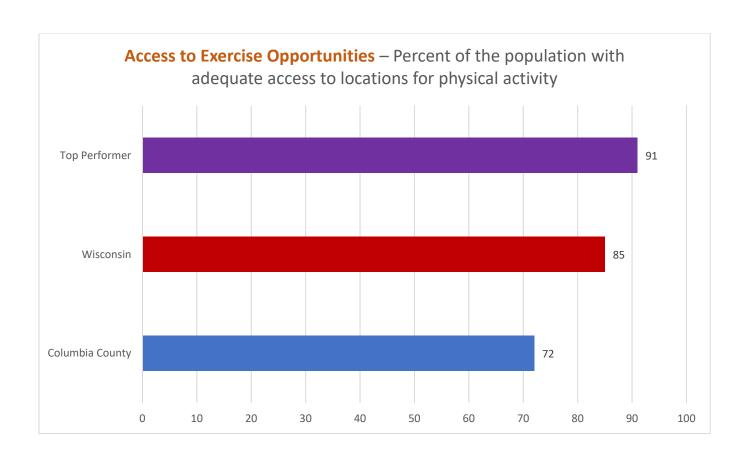




Source: Comprehensive Housing Affordability Strategy (CHAS) 2013-2017



Community Assessment	County 2017	County 2022	Wisconsin
Limited Access to Healthy Food	2%	1%	5%
Access to Exercise Opportunities	63%	72 %	85%



	Agree	Neither Agree nor Disagree	Disagree	Not applicable or Not Sure
There is affordable childcare.	14.4%	14.4%	15.7%	55.5%
There is accessibility to childcare.	21.3%	12.8%	12.8%	53.0%

